Kent Coffin Bollard



Specify:

Kent Coffin Bollard KCB101/3/FT; Kent Coffin Bollard KCB-KFTB-101/3; 900mm Overall Height above GL; 3mm thick wall; Grade 316L Stainless Steel; Bright Satin finish; 174mm deep storage chamber; B125 Chequer loading lid.

Description:

The Kent Coffin Bollard is manufactured from Grade 316L Stainless Steel, 101mm diameter with a 3mm thick wall. It has a Bright Satin Finish as standard. The standard Height above GL is 900mm with a 174mm deep Coffin. The Coffin itself is . The lid of the chamber is manufactured for B125 loading. The cover is Chequer Plate for slip resistance and the chamber contains a drainage outlet connection. The Dome Top Bollard (KDTB-101/3) can be changed to suit to other Bollard options.

Features:

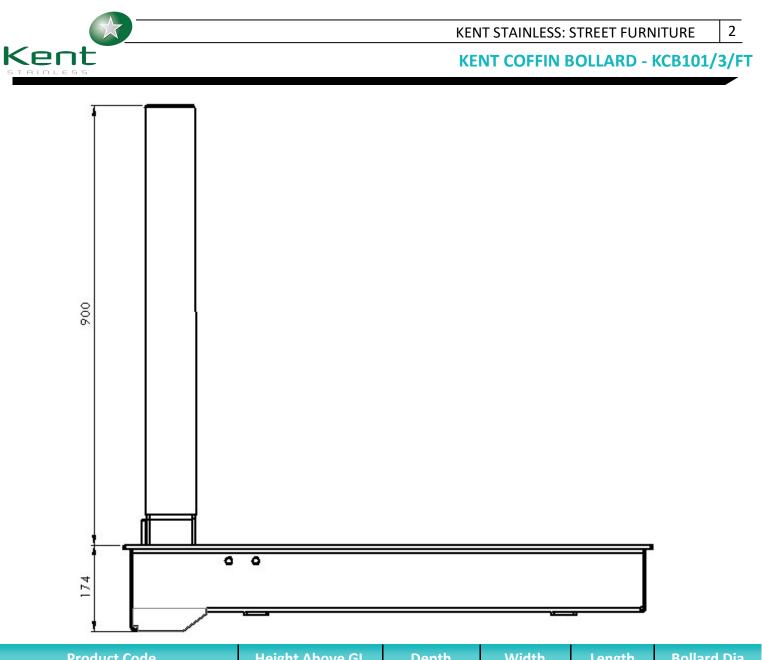
•

- Grade 316 Stainless steel
- Fits 101mm dia Bollard
- Easily detached from Coffin if damaged

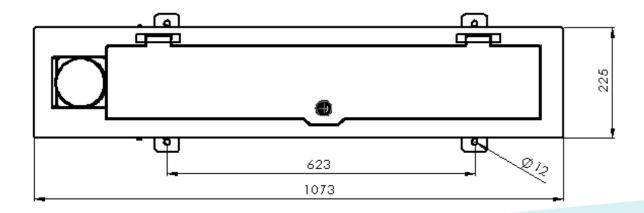
Kent

- Satin Finish 320 Grit Polish
- Chequer plate top on Coffin
- Multiple Bollard caps available

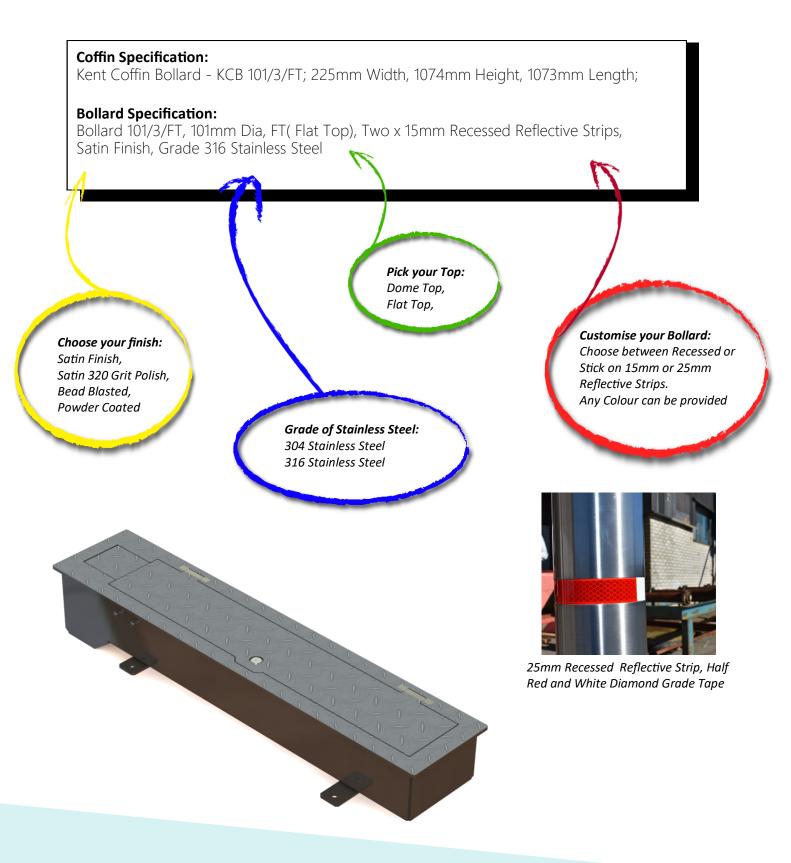




Product Code	Height Above GL	Depth	Width	Length	Bollard Dia
Kent Coffin Bollard - KCB101/3/FT	900mm	174mm	225mm	1073mm	101mm



Specify:



Kent



Maintenance of Stainless Steel

Clean the stainless steel components using warm water with a mild detergent with a non-abrasive cloth or sponge. Heavier stains may require the use of a nylon-scouring pad or a stainless steel cleaner.

To remove paint or graffiti use a cloth and Alkaline or solvent paint strippers according to type of paint. In the case of a bead blasted finish, where abrasive cleaning is required, always use a random circular rubbing action with a cloth.

In the case of brushed finishes the surface consists of uniform fine 'scratches' running in one direction so where abrasive cleaning is required always use a straight back and forward rubbing action in the direction of the grain using soap and warm water.

Rust spots or 'tea stains' can occur on the surface of the material, these are normally caused by contamination from ordinary mild steel, particularly in areas where construction work has been undertaken. Such stains can be removed using Rust Remover 410.

In cases where the surface is severely stained because of severe environmental conditions or scratched due to misuse, it may still be possible to restore the original finish using chemicals such as Oxalic Acid solution. There are many stainless steel polishes available to enhance the surface finish.

We recommend Mister Stainless Ltd. as a provider for stainless steel cleaning products.






Installation of Coffin

Coffin Bollard

- 1. Remove Pavement and excavate a hole to minimum dimensions of L1073 x W225mm x D143mm.
- 2. The Coffin Bollard should be bolted with 4no. M10 bolts into a existing Concrete block under ground .(Size Specified by engineer)
- 3. The drainage point should not be set into concrete. This should be connected to a drainage system or have efficient space to disperse water.
- 4. Re-instate the concrete around the base of the Coffin.
- 5. Apply the paving and make sure it is well bedded in.





KENT STAINLESS: STREET FURNITURE6KENT COFFIN BOLLARD - KCB101/3/FT

Testimonials

Yaured Durind 201915-4008/FS Filend A L0106	ARUP
Kent Sainless Adouron Westerd Ireland	50 Ringword Road Debin 4 Feidad t = 151 1231 4655 f = 1531 1668 3169 gar hybridigilang oor www.ang.cen
16 April 2012	
To whom in concerns	
Dublin Airport Terminal 2	
	he stainless steel street furniture and fittings for nd played a key role in the delivery of a world with a Quality Contractor Award.
delivered very high quality results, and me the project. Kent Stainless also met all requirements of the project. Their flexible	ing standard product design and manufacturing t the specific functional and aesthetic needs of of the Environmental and Health and Safety approach to service delivery includes the ability poth design and fabrication, and a personal
We have no hesitation in recommending K them on public building projects in the futur	ent Stainless and look forward to working with re.
Yours sincerely for Arup Ger Bythell	
Bentes Espen (Jon Optimer) Jin Som Gere Krief Ster Ger Mit Ster Grin fon Som An Som Anne Per Frei Jin Ladi Son Ster Ster An Son Anne Son Anne Son Anne Son Anne Son Son Son Son Anne Son Anne Son Anne Son Anne Son Esperante Son Anne Son Anne Son Anne Son Ottevel And Of Soners Sentence Son Anne Son Ottevel And Office Soners Son Anne Son Anne Son Ottevel And Office	 To concern And concerns these concerns and concerns the second and may been from these concerns the second and the second and concerns the second and the second and the second and the second and the second and the second and the second and the second and the second and the second and the second and the seco

🔊 🗤 bam				
	civil			
Formely trading as Ascen Ltd	BMCOvil Ind KR, Co. Kiklers, Iviland Telephene +331 (0)+5 186460 / E-nail info@bamcivLie www.bamcantactors.			
Kent Stainless				
Ardcavan				
Wexford				
	31 st January 2010			
Ref: Luas Ligi	nt Rail Line A1 – Citywest Extension			
Dear Ann,				
again, showed great professionalism in	s been completed on time and in budget. Your team, once engineering design, delivery and installation. Quality, Safety y Performance Indicators on all BAM projects – Kent Stainless			
We look forward to working with you a	gain			
Yours Sincerely				
Andrew Kehoe				

		Forward swindon
Kent Stainless		Farmiby Slocet, Swindon SH1 SM1 T 01793-429550 F 01793-610299
Ardcavan		W forwardswindon.co.uk
ireland		
		30 th October 2011
Case Million		
Dear William,	Regent Street, Swindor	
Congratulations on the compl	etion of the design and manufac	ture of the various benches for Regent lived and hope to further roll them out
Congratulations on the compl Street, Swindon. We are delig in upcoming schemes. Your timely delivery and seam	etion of the design and manufac (hted with the final product rece dess integration with main contri	tare of the various benches for Regent ived and hope to further roll them out
Congratulations on the compl Street, Swindon. We are delig in upcoming schemes.	etion of the design and manufac plated with the final product rece less integration with main contri success.	tare of the various benches for Regent ived and hope to further roll them out

"We have no hesitation in recommending Kent Stainless and look forward to working with them on public building projects in the future"

- ARUP

" Kent Stainless scored highly in all regards again"

- BAM

"Your timely delivery and seamless integration with main contractor Skanska made the overall project a huge success"

- Forward Swindon

Kent Stainless Ltd Ardcavan, Wexford, Ireland

TEL NO: UK FREEPHONE: FAX: WEB: EMAIL: +353 53 9143216 0800 376 8377 +353 53 9141802 www.kentstainless.com info@kentstainless.com

