
Kent Greenwich Riverside Bench







KENT GREENWICH RIVERSIDE BENCH KGRB-2000



The Kent Greenwich Riverside Bench was designed for Greenwich Peninsula in London. This model is available in 304L and 316L Stainless Steel with Iroko Timber as standard with 3 coats of Danish Oil.

Our Greenwich Riverside Bench is manufactured in 2000mm long Sections, as standard. The frame is powder coated however multiple finishes are available. The bench is standard 450mm above ground level with a buried flange, however, visible flanges are available.

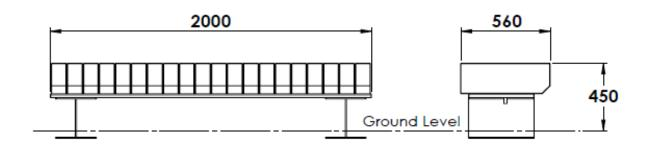
The overall dimensions can be adjusted to requirement with multiple shapes and layouts possible.

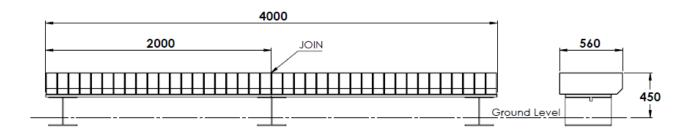
Features:

- 304L or 316L Stainless Steel
- Modular design
- Buried flange as standard
- Custom layouts and shapes available










Product Code	Length	Width	Height
KGRB2000	2000mm	560mm	450mm
KGRB4000	4000mm	560mm	450mm
KGRB6000	6000mm	560mm	450mm
KGRB8000	8000mm	560mm	450mm



KENT GREENWICH RIVERSIDE BENCH KGRB-2000



Specify

Customise your size, or go with our standard size (See size chart on page 2 for dimensions)

Choose your flange: Buried Visible


Specify:

Kent Greenwich Riverside Bench; KGRB2000, 2000mm x 560mm x 450m; Buried 304L Stainless Steel; Powder Coated Frame Anthracite Grey RAL7016; Treated.

Choose your steel:
Grade 304L Stainless steel
Grade 316L Stainless steel
(See page 5 for more
detail)

Choose your finish for your frame, see **page 4** for more details.

Choose between
Treated &
untreated for
your wooden lats



KENT GREENWICH RIVERSIDE BENCH KGRB-2000

The Greenwich Circular Bench can be manufactured from:

- Grade 316L Stainless Steel
- Grade 304L Stainless Steel

Finishes Available

- Electropolished
- Passivated
- Satin Finished 320 Grit Polished
- Bright Satin Finish
- Bright Peened Finish
- Shot Peened
- Powdercoated
- Metallic Black Finish
- Corten Steel Finish
- Imitation Corten



